

# Manganese as a Micronutrient in Agriculture: Crop Requirement and Management

M. H. Rashed<sup>1</sup>, T. S. Hoque<sup>2\*</sup>, M. M. R. Jahangir<sup>2</sup>, M. A. Hashem<sup>2</sup> <sup>1</sup>Soil Resources Development Institute, Regional Laboratory, Cumilla <sup>2</sup>Department of Soil Science, Bangladesh Agricutural University, Mymensingh-2202 \*Corresponding email: tahsinasharmin@bau.edu.bd

# Abstract

Manganese (Mn) as an essential plant micronutrient affects plant development, when at deficient or toxic levels. Manganese is used in several biological processes as an important contributor in plant growth and development. Manganese uptake depends on forms of Mn in soil solution, crop characteristics including growth rate, and ineteractions with other environmental factors. Its distribution in soils and requirement for crops vary from location to location, depending on soil type and reactions. Despite the metabolic roles of Mn in different plant cell compartments, the importance of Mn requirement in plants, distribution in soils and application to crops has been understated. As a micronutrient, judicious Mn management requires to critically evaluating its concentration in soils, biochemical functions, critical levels, soil availability and interactions with other nutrient elements is essential. This review has critically analysed the existing body of knowledge on Mn distribution in soils, dynamics, functions and management towards better crop production and safe environment.

Key words: Critical limit, Crops, Manganese, Micronutrient, Soils

#### Introduction

The production of crops is often restricted by the low phytoavailability of essential elements and/or the presence in the soil solution of too many potentially toxic mineral elements (White and Brown, 2010). Micronutrients are essential nutrient elements that are found in trace amounts in plant tissue, but play a critical function in plant growth and development. Manganese (Mn) is a distinctly favourable micronutrient that plants essential for optimum growth. Manganese plays an important role in many physiological processes such as photosynthesis and acts as an activator or cofactor in at least 35 enzymes and is involved in metabolic processes (Diedrick, 2010). It is a constitutional element of the photosystem-II water oxidizing system and donates in chlorophyll production. Manganese and zinc (Zn) are closely related due to their participation in enzyme systems (Millaleo et al., 2010). Manganese ion (Mn<sup>2+</sup>) is transformed to Mn<sup>3+</sup> or Mn<sup>4+</sup> easily where Mn plays a vital role in oxidation and reduction processes by electron transport in photosynthesis. An important antioxidant such as SOD (superoxide dismutase) is the structural part of Mn that inhibits the formation of free radicals in plant cells, which destroys plant tissue. Involvement of Mn in protecting plants against pathogens is reported by Brady and Weil (2012). As a mineral element, it is nutritionally required while at the same time can be toxic. The need for micronutrients as Mn for plants was first found in 1922 (Mulder and Gerretsen, 1952).

Manganese is of critical concerns in both plant and soil by two ways with its deficiency on the one hand and its toxicity on the other. In both cases there is a reduction in the yield and growth of the crop and a negative affect on the biochemical processes of the soil. The amount of Mn varies from soil to soil. The total amount of Mn in the soils fluctuates beteeen 20 to 3000 ppm and on average it is 600 ppm (Schulte and Kelling, 1999). It participates in many complex and uneven reactions in the soil such as oxidation reduction (redox), ion exchange, specific adsorption and solubility equilibria etc. (Norvell, 1988). The amount of available Mn in the soil is affected by soil pH, organic matter, moisture and soil aeration (Michael et al., 2001). As the pH of the soil decreases, the availability of Mn increases in the soil. Lack of Mn in alkaline soils is very common which limits the growth and yield of plants. Manganese deficiency is widespread but calcareous soils, soils with high pH and low ventilation are mainly Mn deficient (Behera and Shukla, 2014). Lack of Mn in human body is rare. However, due to the toxicity of Mn, hepatic cirrhosis, polycythemia, dystonia, and Parkinsons disease are often seen (Li and Yang, 2018).

The concentration of Mn in plant tissues ranges from 50 to 150 ppm (Schulte and Kelling, 1999). The critical level of Mn varies depending on the cultivar, crop species and environmental conditions and its range from 10 to 50  $\mu$ g g<sup>-1</sup> dry matters (Michael *et al.*, 2001). Low levels of Mn as an essential micro nutrient are necessary for normal nutrition and growth of plants. The content of Mn in the leaves of the crop species varies from 30 to 500 mg kg<sup>-1</sup> (Clarkson, 1988). If excessive amounts of Mn are present, it is extremely toxic to the plant cells (Migocka and Klobus, 2007). Manganese usually accumulates in the peripheral cells of the leaf petiole and palisade and spongy parenchymatous cells. Toxicity of Mn in acidic soils is an important feature that inhibits plant growth. Plant growth and photosynthesis are

reduced if the soil contains high levels of Mn. Mn toxicity usually starts when the soil pH is 5.5 or lower but it is seen when the soil pH is less than 6.0.

Crop species such as wheat, soybean, mustard and common beans are very sensitive to Mn deficiency and they respond positively to the application of Mn fertilizer. Lack of Mn in the above mentioned crops results in reduced dry matter production and yield, weakens the immune system against pathogens and decreases heat and drought resistance. However, very little attention has been paid to Mn and its role in plant and soil. Therefore, the effect of Mn fertilizer on these crops is necessary to be identified. Intensive cropping, cultivation of high yielding crop varities, imbalanced fertilization without micronutrients, little or no use of organic manures have resulted in depletion of micronutrients in Bangladesh soil. Critical limit of a nutrient in soils refers to a level below which the crops will readily respond to its application. For all crops and varieties under varying soils and environmental conditions, one important critical limit may not be used. Information on the use of Mn fertilizer come from soil testing laboratories should be based on the critical limits of extractable Mn for different crops and soils. This will also save different amount of fertilizers being wasted by the farmers while growing the crops. The threshold value of Mn in soil and plant assumes greater importance in monitoring the sustainability related to soil Mn reserve.

This review article focuses on Mn as a micronutrient mentioning its biochemical functions, critical levels, distribution and chemistry in soil, deficiency and toxicity in plant and soil, interactions with other nutrient elements and recommendation for application in order to highlight the significance of Mn in agriculture for better crop production.

# **Biochemical functions of Mn**

Manganese plays a vital role in biological systems because it exists in a type of oxidation states and is concerned in activation of mutiple enzyme systems (Mukhopadhyaya and Sharma, 1991). It is analogous to metalic element as magnesium ( $Mg^{2+}$ ) as each ion

connects adenosine triphosphate with complexes of enzymes like phosphotransferase and phosphokinase. Dehydrogenase and decarboxylase in the Krebs cycle and ribonucleic acid polymerase are also activated by Mn<sup>2+</sup> (Marschner, 1995; Burnell, 1988). Managanese plays an effective role of nitrate reduction; nitrate accumulates in the leaves which cause Mn deficiency. Lack of Mn causes lignin deficiency in plant and it takes on a deadly shape at the roots of the plant, reducing its resistance to attack fungi infection (Marschner, 1995). The role of Mn in lipid metabolism is not clear though (Ness and Woolhouse, 1980). Hydrogen peroxide is produced with the help of peroxidase enzyme, which is another Mn-dependent enzyme that helps prevent pathogen. Hydrogen peroxide is not only associated with cell wall stability but is also toxic to pathogens (Heine et al., 2011) and acts as a fungicide (Graham and Webb, 1991).

Due to the deficiency of Mn the plant height, dry matter vield and the amount of chlorophyll decreases (Polle et al., 1992). Excess magnesium supplimentation alleviates the effects of high Mn level by increasing the biomass, the concentration of the chlorophyll, deoxyribonucleic acid, Hill reaction activity, and the activity of peroxidase (Heenan and Campbell, 1981). If broad bean (Vicia faba L.) seeds are treated with Mn, they affect total chlorophyll content, growth, Mn accumulation in root and shoot, proline content and peroxidase activity. Roots and shoots of broad bean are increased positively in response to increasing Mn level which is more in the roots than in the shoots. The application of Mn increases the amount of total chlorophyll (Arya and Roy, 2011). Application of MnSO<sub>4</sub> with FeSO<sub>4</sub> and ZnSO<sub>4</sub> increased the chlorophyll content and photosynthesis in plant which in turn increases the biological yield, seed weight and seed yield of soybean (Sharma and Misra, 1997; Bhanavase et al., 1995).

# Manganese requirement in crops

Manganese is an essential micronutrient that, relative to iron, is required by plants in the second largest quantity. Crops can be divided into three major groups on the basis of the Mn requirement, such as high Mn responsive, medium Mn responsive and low Mn responsive (Brouder *et al.*, 2003).

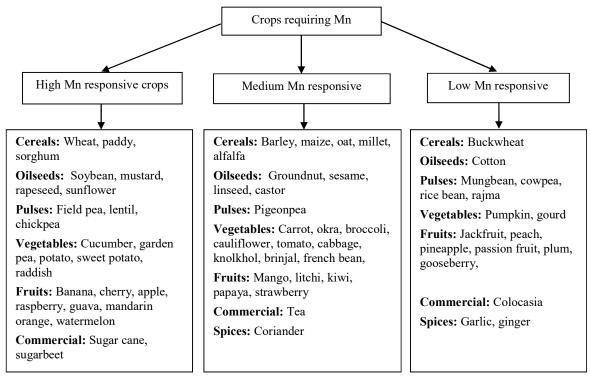


Fig. 1. Diagram showing Mn responsiveness in plants (modified from Ray et al., 2015)

On the low-Mn soils, crop species and cultivars differ drastically in their ability to grow. Nevertheless, the critical tissue Mn requirement lies between 10-20 mg Mn kg<sup>-1</sup> for most plant species. Soybean, for example, is a high Mn-requiring plant and its root nodule bacteroids use nicotinamide-adenine dinucleotide (NAD)-malic enzyme activated by Mn to obtain energy from the plant. In order to release fixed nitrogen from root nodules into leaves and growing pods, Mndependent enzymes are needed (Winkler et al., 1985). The concentration of Mn in rice stems and leaves increased with the rise in Mn levels (Alam, 1985). The application of Mn substantially increased the consumption of Mn in wheat plants, suggesting that the requirement of Mn for wheat is higher than for other crops (Fageria and Baligar, 1997). Research results indicate that for optimal growth and photosynthesis, the C4-NAD malic enzyme species have a 10-30 fold greater tissue requirement for Mn (Kering et al., 2009).

#### Critical levels of Mn in soil

In plants, every essential nutrient has a particular role to play and its existence in the above critical concentration is a must for a plant to complete its life cycle. Not only for soil and crop species, but also for different varieties of a given species, the critical limits or levels can differ (Singh and Agrawal, 2007). Soils, crops and methods of extraction are essential factors in deciding the critical limit of nutrient. For balanced fertilization to obtain optimum crop yields, evaluation of the critical limit of Mn is important. In order to divide the soil of a specific region into deficient and non-deficient classes, essential levels of Mn are needed, either in soil or in plant. It helps fix the application dose of Mn to achieve the expected crop yield. Using the diethylene triamine-penta acetic acid (DTPA) extraction process, the critical limit for Mn in Bangladesh soil (Esatern Gangetic Plain) was fixed 1.0 ppm in few decades back but continued to be used till to date (FRG, 2018). The critical level of Mn in ustochrepts soil of India is 2.9 mg kg<sup>-1</sup> for green gram (Bansal and Nayyar, 1989). As per the statistical tool Rproject and scatter diagram, 5.85 mg Mn kg<sup>-1</sup> soil is fixed as the critical limit of Mn for wheat under goradu soil of India (Bairwa, 2015). In another study, the critical level of Mn is 3.3 mg kg<sup>-1</sup> by using both graphical and statistical models for soybean (Bansal and Nayyar, 1990). Critical Mn deficiency level in recently matured terminal leaflet blade at V6 growth stage (before flowering) in soybean plant is 22.0  $\mu$ g g<sup>-1</sup> (Keisling and Mullinix, 1979). In Shirpur Tahsil Khandesh region of Maharastra, the critical limit of Mn is 2.4 mg kg<sup>-1</sup> for Mn deficient soil (Mahashabde et al., 2012). By the same method, the critical limits of Mn in different Egyptian sandy and calcareous soils are 1.4 and 1.2 µg g<sup>-1</sup>, respectively (Elgala et al., 2008). In calcareous soils of Iran, the critical Mn level is 4.3 mg kg<sup>-1</sup> for wheat (Ziaeian and Malakouti, 2000) whereas in some selected soils of Mazandaran province of Iran is 4.10 mg kg<sup>-1</sup> with Cate-Nelson method for soybean (Asadi et al., 2004). Dryland wheat requires more Mn

than other micronutrients. Soil Mn critical limit for dryland wheat is greater than irrigated wheat. Critical levels of Mn for irrigated and dryland wheat are 5.0 and 5.5 mg kg<sup>-1</sup>, respectively (Lindsay and Norvell, 1978; Agrawal, 1992; Feiziasl et al., 2009). Balali et al. (2000) reported that in Kermanshah province of Northwestern Iran, which had a maximum Mn critical level of 4.6 mg kg<sup>-1</sup>, calculated Mn critical value as 4.3 mg kg<sup>-1</sup> by Cate-Nelson graphical method for irrigated wheat. Different extractable methods rely on the critical level of Mn. Four extractable methods, such as Double Acid- 2.6 ppm, DTPA-0.22 ppm, Mehlich (NH<sub>4</sub>Cl-NH<sub>4</sub>F)-1.8 ppm and AB-DTPA (NH<sub>4</sub>HCO<sub>3</sub>-DTPA)-0.4 ppm in soybean sandy soil are used to assess essential deficiency levels using the Cate-Nelson process (Shuman et al., 1980).

### Managnese toxicity in plant and soil

The signs of Mn toxicity differ widely as the most common symptoms among plant species with chlorotic leaves and necrotic spots (Millaleo et al., 2010). The concentration of toxic Mn is highly dependent on plant species and genotypes (Broadley et al., 2012; Fernando and Lynch, 2015). Excess Mn may be stored in vacuoles (Dou et al., 2009), cell walls (Fuhrs et al., 2010), and distributed to various leaf tissues (Fernando et al., 2006). Amao and Ohashi (2008) suggested that high concentrations of Mn in spinach leave inhibit oxygen activity resulting from the PS-II complex. Similarly, excessive Mn at the molecular level can prevent the absorption and translocation of other essential elements such as Ca, Mg, Fe, and P (Blamey et al., 2015; Leskova et al., 2017). Therefore, plants that are deficient in iron, calcium, magnecium, phosphorus or silicon may exhibit Mn toxicity (El-Jaoual and Cox, 1998). Manganese toxicity causes necrotic or brown spots to display on the older leaves (Figure 2). Manganese toxicity also frequently causes chlorosis (pale or yellow colour), most extreme on the younger leaves, due to an induced iron deficiency (Millaleo et al., 2010). Either one or both of these symptoms can be observed in crops affected by Mn toxicity. These symptoms are occured less in up light intensity compared with less light intensity. Manganese toxicity begins with chlorosis in the older leaves and spreads to younger leaves (Reichman, 2002; Wissemeier and Horst, 1992). Excess Mn or Mn toxicity decreases the rate of CO2 assimilation and stomatal conductance, resulting in decreased shoot biomass in turn. The activity of antioxidant enzymes such as peroxidase (POD), superoxide dismutase (SOD) and catalase (CAT) is increased at Mn doses (Santos et al., 2017). The activities of POD and SOD in the presence of high Mn divide in the roots are the main physiological responses of soybean plants. Mn toxicity can be removed by using a high amount of magnesium (Terry et al., 1975).



Fig. 2. Mn toxicity in soybean and wheat crops

One of the main threats to plant growth on acid soils is toxicity from Mn. Manganese toxicity is normally associated with soils of pH 5.5 or lower, but can occur if the pH of the soil is lower than 6.0. Plants fertilized with acid-forming fertilizers such as superphosphate, nitrate, etc are likely to be harmful to Mn. (El-Jaoual and Cox, 1998). Poor drainage, waterlogging, or soil compaction leading to Mn toxicity can result in insufficient soil aeration, even in slightly acidic soils. Again in strongly acidic soils, Mn toxicity can occur in combination with aluminium (Al) toxicity (Mahoney *et al.*, 1981). However, at a soil pH which is too high for Al toxicity to impact plant growth, it is possible to have Mn toxicity.

#### Mn deficiency in plant and soil

Nutrient deficiencies are subjective and excessive amounts of another element are indicated by a deficiency of one element. Thus, as a consequence of nutrient deficiency or imbalance, plants exhibit external signs of intense hunger. Manganese deficiency is found in plants without strong visual signs. Generally, the essential concentration for plant Mn deficiency is below 10 mg kg<sup>-1</sup> dry weight (Broadley *et al.*, 2012). Pale mottled leaves and interveinal chlorosis are the most visible symptoms of Mn disorder (Schmidt *et al.*, 2016) (Figure 3).



Fig. 3. Mn deficiency in soybean and wheat crops

Typical symptoms of Mn deficiency first occur in younger leaves because of the low phloem mobility of Mn (Li *et al.*, 2017), which vary with Mg deficiency in plants that manifest mainly in older leaves. (Longnecker *et al.*, 1991). Under extreme Mn deficiency, leaves can also develop gray speck symptoms, which are marked by brownish or necrotic spots (Broadley *et al.*, 2012). Manganese deficiencies are sometimes recognized in dicot plants with small yellow spots on leaves, while signs of Mn deficiency occur as tape and gray-green spots on the base of leaves in monocot plants. Necrotic spots have been suggested to be the result of an increase in free oxygen radicals in damaged chloroplasts and a decrease in MnSOD activity (Hajiboland, 2012).

In roots, an increase in the frequency of root hairs can be observed under Mn deficiency (Yang *et al.*, 2008). If the deficiency becomes more severe, root tips can develop serious necrosis (Yamaji *et al.*, 2013). Manganese deficiency causes lignin concentrations to decrease, particularly in plant roots (Rengel *et al.*,

1993). The Mn-deficient plants are more prone to fungal diseases like take-all caused by the fungus Gaeumannomyces graminis and weed infestation with less biomass production. Manganese deficiencies in plant tissues is caused by impairment in fatty acid production, which can adversely affect the cuticular wax deposition, as wax synthesis starts with fatty acid synthesis in plastids. Since the wax layer is responsible for limiting the loss of non-stomatal water and reducing the heat load on the leaves, weakening of this layer may lead to an increase in crop sensitivity to both drought and heat stress due to Mn deficiency. Latent Mn deficiency in barley, for example, is found to significantly reduce the wax content (up to 40 percent), resulting in increased transpirational water loss and lower efficiency of water usage (Hebbern et al., 2009). Manganese deficiency has very severe effects, in particular on non-structural carbohydrates and root carbohydrates. Due to Mn deficiency, crop quality and quantity decrease, and this is due to low pollen fertility and low carbohydrates during grain filling. Plant growth may also be reduced and stunted (Marschner, 1995). The key indication of deficiency is a decrease in the efficacy of photosynthesis, leading to a general decrease in the productivity and yield of dry matter. Therefore, Mn deficiency has adverse effects on the photosynthetic apparatus, such as damage to the chloroplast structure and reduction in the amount of chlorophyll and net photosynthesis, due to reduced photosynthetic electron transport and oxidative stress (Ndakidemi et al., 2011; Schmidt et al., 2016).

The frequency and severity of Mn deficiency depend on seasonal conditions, as Mn deficiency in the cold and wet seasons is more extreme due to decreased metabolic activity of the roots in Mn uptake (Bately, 1971). In coarse-textured soil with high pH, Mn leaching is the key pathway for Mn loss, while excessive Mn absorption is the primary pathway for Mn loss in clay-textured and acid soil (Lu *et al.*, 2004; Mousavi *et al.*, 2011). Soils rich in organic matter are deficient in Mn (more than 6%). As the volume of organic matter increases in the soil, due to higher organic matter formation and Mn complexes, the amount of exchangeable Mn decreases. In addition, certain soils, especially as a result of huge amount of fertilizer and lime applications, can cause Mn deficiency.

### Mn distribution in Bangladesh soil

With advancement of time, soil micronutrient deficiency has arisen in floodplain soils of Bangladesh like macronutrients. Sarker *et al.* (2018) reported that available Mn level of top soil (0-15 cm depth) in AEZ 19 (Old Meghna Estuarine Floodplain) during the year 2011-2012 varied from 3.0-141.2 mg kg<sup>-1</sup> (mean 24.8 mg kg<sup>-1</sup>) whereas previous Mn status of that soil (1997-2002) ranged from 4.0-148 mg kg<sup>-1</sup> (mean 41.2 mg kg<sup>-1</sup>). These results reflect an indication of declining Mn status in the Old Meghna Estuarine Floodplain soils.

Again, the topsoil (0-15 cm) Mn status (ranging from 3.0-141.2 mg kg<sup>-1</sup> and average 24.8 mg kg<sup>-1</sup>) was higher compared to subsoil (15-30 cm) Mn status (3.95-100 mg kg<sup>-1</sup> and average 20 mg kg<sup>-1</sup>). Generally, intensive crop cultivation, imbalanced use of fertilizers, leaching loss etc. are the vital factors of Mn decline in soil. It is expected that Mn level might be low in calcareous soil of Bangladesh with high pH. According to upazila nirdeshika of SRDI (Soil Resource Development Institute), Mn deficient soils are rare in Bangladesh. Previously, according to the reports of SRDI (LSRUG 1997; 2013), the amount of available Mn has a decreasing trend in calcareous alluvium of Ramgoti upazila under Laxmipur district (AEZ 18) with time. The previous (1995) Mn statuses in Ramgoti, Nilkomol and Hatiya series of Ramgoti upazila were 21.1, 21.5 and 26 ppm, respectively whereas the present (2013) Mn statuses are 6.97, 8.67 and 10 ppm, respectively (Figure 4).

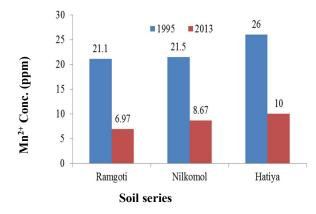


Fig. 4. Comperative study of soil Mn status in different series of Ramgati upazilla (LSRUG, 1997; 2013)

A different scenario was observed for piedmont soils of Bangladesh. Recently, Sarker *et al.* (2020) reported that the available Mn status of soils in AEZ 22 (Northern and Eastern Piedmont plain) was categorized as very high in both previous (1996-2003) and present status (2011-2012) ranging from 4.0 to 171 (average 44.6  $\mu$ g g<sup>-1</sup>) and 17 to 91  $\mu$ g g<sup>-1</sup> (average 45.1  $\mu$ g g<sup>-1</sup>), respectively. Again, the Mn content ranged from 9.6 to 67.4  $\mu$ g g<sup>-1</sup> (average 28.8  $\mu$ g g<sup>-1</sup>) in the sub-surface soil which was comparatively lower than surface soil. Research is needed to evaluate the present Mn status of soils in different AEZs and to develop Mn map of Bangladesh.

### Manganese transformation in soil

Water logging causes a reduction of MnOx by decreasing the  $O_2$  concentration leading to an increase of  $Mn^{2+}$  in soil solution up to toxic levels (Khabaz-Saberietal, 2006). Manganese is one of nature's most plentiful and widely dispersed metals and constitutes

about 0.1 percent of the crust of the earth (Emsley, 2003). Manganese can exist in 11 oxidation states, ranging from -3 to +7, but in soils, Mn is mainly present as +2 (e.g.  $Mn^{2+}$ ), +3 (e.g.  $Mn_2O_3$ ) and +4 (e.g.  $MnO_2$ ). Availability of Mn to plants depends on its oxidation state; Mn<sup>2+</sup> is the only plant-available form which can be readily transported into root cells and translocated to the shoot, whereas the oxidized species Mn (III) and Mn (IV) form insoluble oxides that rapidly form sediments (Stumm and Morgan, 1996). Mn<sup>2+</sup> is the most soluble form of manganese. Mn4+ is soil-insoluble and should not be used by plants. Unless environmental factors turn it into Mn<sup>2+</sup>, plants can not transform and use it. The prevalence of Mn4+ is typically encouraged by factors such as good soil aeration and acidic or alkaline pH. However, Mn<sup>4+</sup> is reduced to Mn<sup>2+</sup> when the soil is humid or waterlogged and soil oxygen is low (Rengel, 2015). When oxygen is depleted from the growing medium, changes in the redox potential occur: in such a case, NO<sub>3</sub><sup>-</sup>, Mn, and Fe serve as alternative electron acceptors for microbial respiration, and are transformed into reduced ionic species. This process increases the solubility and availability of Mn and Fe. The chemistry of Mn in soils with high pH where poor availability of Mn may occur is not completely understood (Clark and Baligar, 2000; Pan et al., 2014). Manganese concentration in soil solution could theoretically decrease 100-fold with each unit of pH rise in aerated soils (Barber, 1995). Manganese exists in a number of forms in the soil, including soil solution Mn<sup>2+</sup>, exchangeable Mn<sup>2+</sup>, organic compounds, various minerals, and as other ions (Fageria et al., 1990). The relative water content, xylem exudation, leaf water potential of soybean plants are sharply decreased at 75 mM NaCl salt combined with water shortage environment (Shawquat et al., 2015). Soil microorganisms also appear to reduce the availability of Mn by oxidizing Mn to less-available forms and competing with crops for available Mn. Poor soil aeration, or reduced oxygen level, usually is caused by excess moisture along with high microbial activity. High microbial activity, when soil temperatures and organic carbon sources are favorable, absorbs oxygen. Manganese oxide is converted to soluble  $Mn (Mn^{2+})$  as a consequence. Soluble Mn leaches out of the soil after a long period of waterlogged conditions. Manganese and iron deposits may plug tile lines as drainage water carrying these elements contacts air in the tile. Shortterm waterlogged conditions lead to the toxicity of Mn. but prolonged wet conditions can result in Mn deficiency, as in a marsh (Patiram et al., 2000; Chaudari et al., 2012).

# Manganese dynamics in soil

Manganese is the eleventh abundant element in the world which forms the crust of the earth after iron (Fe) (Malakouti and Tehrani, 1999). It is important to calculate both the total and usable Mn in the soil. The distribution mechanism of Mn in various fractions helps to understand its soil retention and plant release (Shuman, 1979). Soil Mn release patterns in various cropping systems vary from soil to soil (Narender *et al.*, 2017). The total soil Mn distributed in various pools is shown in Figure 5.

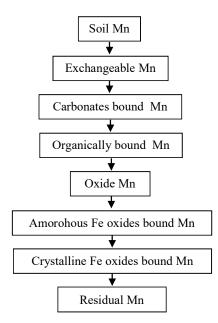


Fig. 5. Seven steps of sequential fractionation for partioning Mn (Tessier *et al.*, 1979)

As the amount of Mn application increased, the content of Mn in all fractions increased (Yadava and Malik, 2018). The form of Mn feeding is the most important to determine nutrient uptake and growth under various soil conditions. Narender *et al.* (2016) showed that in reaction to changing soil properties, the distribution of Mn among different chemical forms varied. In all the fractions, the content of Mn in soils decreased with increasing soil depth. Mn occurs in the soil as an exchangeable manganese, manganese oxide, organic manganese and ferro-manganese silicate minerals. The manganese ion (Mn<sup>2+</sup>) is comparable to magnesium (Mg<sup>2+</sup>) and ferrous iron (Fe<sup>2+</sup>) and can substitute silicate minerals and iron oxides for these components (Schulte and Kelling, 1999).

The Mn forms do not exhibit any consistent distribution pattern. Their content is higher in fine textured soils compared to coarse textured soils, regardless of the different fractions of Mn. The soil solution plus exchangeable Mn retained onto organic site and oxide surface (amorphous) and increased with increase in organic carbon, silt and clay contents. With an increase in silt and clay content, Mn adsorbed onto the inorganic site (crystalline) is increased. With an increase in organic carbon content, DTPA-Mn rises, whereas Mn is adsorbed on oxide surfaces. Total Mn is closely associated with soil organic carbon, silt, and clay material (Sharma et al., 2016). The proportion of Mn fractions collected from the soil is as follows: adsorbed to oxide surfaces > adsorbed to inorganic surfaces > organically bound > DTPA > soil solution + exchangeable (Sharma et al., 2011). Total and extractable Mn varied widely with extractants and soil series of different states of India. In the most urbanized region of India, the usable and total status of soil Mn is 205-2800 and 2737-10,122 mg kg<sup>-1</sup>, with mean values of 1178 and 2274 mg kg-1, respectively (Khageshwar et al., 2015). Mn available for Rajasthan soil ranges from 2.05 to 12 ppm. Usable Mn decreases significantly in some of the large soil groups with calcium carbonate (Mehra and Baser, 1991). Singh (2009) noted that Mn deficiency in wheat exists in many parts of the globe, where soils, such as loamy sand soils, have very low available Mn status.

# Use of Mn fertilizers

The use of chemical fertilizers is very imbalanced which is not dependent on plants requirement in most regions of the globe. Each element in proper plant nutrition should be adequately accessible to plants, and balanced nutrient fertilization is essential (Alloway, 2008). Micronutrient deficiencies such as Zn, B and Mo in many soils in Bangladesh have recently been identified (FRG, 2018). As Mn deficiency in our soil still remains uncertain, the application of Mn as fertilizer is not well practiced in Bangladesh. Due to the conversion of the applied Mn from inaccessible forms, the recovery of the applied Mn in all soils is poor. For the better yield and quality of certain crops in many regions, the soil or foliar application of Mn is crucial.

Up to 10 ppm of Mn alone increased rice's dry matter yield, while yield decreased with a further increase in Mn levels (Alam, 1985). With Mn foliar application, crop yield increased due to increasing photosynthesis efficiency and carbohydrate synthesis such as starch (Diedrick, 2010). Soil application of 20 mg Mn kg<sup>-1</sup> soil substantially improved green gram yields (Bansal and Nayyar, 1989). Brennan and Bolland (2003) demonstrated that the use of Mn fertilizer (MnSO<sub>4</sub> and MnO) doubled the yield of lentils grown on Australia's Mn-deficient alkaline soils. The application of manganese sulphate to irrigated wheat improved its vield and quality significantly. Soil application of MnSO<sub>4</sub>.4H<sub>2</sub>O has been shown to be 1.5 and 10 times more efficient than Mn-frits and MnO<sub>2</sub>, respectively, in rising wheat grain yields in sandy soils of Punjab (Bansal and Khurana, 2007). By microbial or chemical mobilization, Mn solubility is increased. Some wheat cultivars' low Mn efficiency is due to their reduced root growth and plant height at low soil Mn supply (Khan et al., 2008; Sadana et al., 2002). With foliar application of Mn, potato yield and quality are increased and dry matter storage is improved by the combined use of Mn and zinc (Mousavi et al., 2007).

The spectrum of adequacy of Mn and its responsiveness differ from crop to crop. The soybean adequacy range for Mn is 20-100 ppm, which is high. Also, wheat responsiveness is high when the sufficiency range of Mn is 20-200 ppm (Brouder et al., 2003). Parker et al. (1981) reported that in five of the eight soybean cultivars, the addition of 11.2-22.4 kg ha<sup>-1</sup> Mn to the soil increased leaf Mn in all cultivars and seed Mn content and seed yields (about 27 percent higher compared to control). In another analysis, 25 kg ha<sup>-1</sup> Fe, 40 kg ha<sup>-1</sup> Zn and 40 kg ha<sup>-1</sup> Mn recorded the highest production of soybean seeds and biomass (Vahid Ghasemian et al., 2010). Foliar application of Mn on 10 cultivars of soybean increased the economic and biological yield, dry matter, Mn concentration and uptake by soybean plants (Bansal and Nayer, 1994). Ozbahce and Zengin (2014) reported that the form of Mn fertilizer, its doses and methods of application can have a major impact on dwarf bean vield and net revenue. Table 1 represents some fertilizer sources of Mn and the suitable Mn fertilizers for soil and foliar application are manganese sulfate (MnSO<sub>4</sub>.H<sub>2</sub>O) and chelated manganese (MnEDTA) as suggeted by Schulte and Kelling (1999).

 
 Table 1. Fertilizer sources of Mn with chemical formula and % Mn content

Manganese source with	% Mn
chemical formula	content
Manganese carbontes (MnCO <sub>3</sub> )	31
Manganese chelate (MnEDTA)	12
Manganese chloride (MnCl <sub>2</sub> )	17
Manganese dioxide (MnO <sub>2</sub> )	63
Manganese oxide (MnO)	41-68
Manganese sulfate (MnSO <sub>4</sub> .H <sub>2</sub> O)	36

The beneficial aspects of nano-enabled fertilizers can become a highly valued tool for addressing the problem of global food security through better understanding and management. Nano Mn on wheat in near-neutral soils, for example, showed no evidence of apparent crop toxicity (Raliya *et al.*, 2018). In this respect, the lack of stronger impact may be due to the original level of soil Mn being above the critical level for wheat and also the effects on vegetative and reproductive yields. There are major differences due to nano Mn on wheat as greater shooting (37%) and grain (12%) and the application of nano Mn as a foliar treatment will allow greater control over plant responses (Dimkpa *et al.*, 2018).

# **Application method**

### a) Broadcast application

Soil applications are short-term and costly at best, but can lead to significantly higher crop production. Manganese transmission along with other chemical fertilizers can in some cases, increase the level of soil testing or prevent Mn deficiency. However, broadcast applications of Mn fertilizer or attempts to build soil test Mn levels are not recommended particularly on high pH and high organic matter containing soils because of their capacity to fix Mn rapidly. The methods of broadcasting Mn application was found to be inefficient and in most cases ineffective since large quantities of fertilizers are needed to have some impact and the conditions in the soil quickly become inaccessible (Murdock *et al.*, 1977). According to Moosavi and Ronaghi (2011), soil appliction of Mn is not a successful method in preventing induced Mn reduction in soybean by Fe applications in calcareous soils.

#### b) Band/row application

The application of Mn fertilizers in bands or rows is more efficient than the broadcast application. After application, most of the fertilizers create an acid environment in the soil and if Mn is added into the band, this environment can help prevent it from being bound up and inaccessible (Murdock *et al.*, 1977). Mixing Mn in a fertilizer band with ammonium nitrogen increases its availability. Although the use of Mn fertilizer alongside the line is better than broadcasting, in many cases it is still an improper practice.

#### c) Foliar application

By minimizing interaction with soil particles, foliar application of Mn decreases chemical fixation. Foliar application of Mn in soybeans remains an important and economically sound choice to prevent yield loss and nutrient imbalance in calcareous soils, as proposed by Moosavi and Ronaghi (2011). Crown root initiation, tillering and joining stages of wheat are important stages to apply MnSO<sub>4</sub> in sandy soils (Dhaliwal and Manchanda, 2008; Sutradhar *et al.*, 2017). The number of seeds plant<sup>-1</sup> and seed yield of safflower grown in black clay soil in the South-East Australia are increased through foliar application of 500 g ha<sup>-1</sup> Mn (Lewis and Mcfarlane, 1986).

While foliar application is an effective procedure, when micronutrients are applied at high concentrations, it can cause leaf burning and occasional toxicity (Rehman *et al.*, 2014). With foliar Mn applications, for optimum response, two or three applications are often required. Although foliar Mn application can supply sufficient Mn to overcome Mn deficiency, this strategy is expensive and often impractical for farmers on marginal lands. Moreover, foliar Mn sprays are only effective for a limited time period since Mn is very little mobile in the plant and does not remobilize from older leaves to Mn deficient young leaves (Li *et al.*, 2017).

### d) Seed treatment

Seed treatment (seed coating and priming) is pragmatic and cost-effective method of miconutrient application (Farook *et al.*, 2012). Recently, Ullah *et al.* (2017) demonstrated that Mn application in rice as seed treatment (seed coating or seed priming) was better and more economical than soil or foliar application as this method improved the yield-related traits, rice yield, water productivity and grain Mn contents of fine grain aromatc rice grown in both conventional and conservation production systems.

### Manganese interactions with other nutrients

Nutrient interaction in crop plants is a very important factor affecting crop yields. Interaction may be positive, negative or neutral (Fageria, 2001). The main variables for interaction are soil, plant and climatic conditions. Interactions occur on the root surface that allows ions to form chemical bonds and complexes to precipitate (Fageria et al., 2002). Another form of interaction

occurs between ions whose chemical properties are sufficiently similar and they compete for site of absorption, transport, and function on plant root surface or within plant tissues. Such interactions are more prevalent between nutrients of comparable size and charge (Wilkinson et al., 2000). The abundance of micronutrients in the soil not only increases the intake of the same micronutrients, but also influences the absorption of other micro and macro nutrients in the soil (Graham and Webb, 1991). Again, even in case of the same nutrient element, Mn interaction may be synergistic for one crop but antagonistic for another crop (Table 2).

Nutrient element	Interaction	Crop species	Effects on plants	References
Ν	Antagonistic	Barley	limited plant growth	Husted et al. (2005)
Р	Synergistic	Potato, Rice, Soybean, Wheat,	inhibited stem streak necrosis	Sarker <i>et al.</i> (2004), Shahandeh <i>et al.</i> (2003), Shuman and Anderson (1976), Sharma and Bapat (2000).
	Antagonistic	Barley, Tomato	decreased plant growth	Pedas <i>et al.</i> (2011), Gunes <i>et al.</i> (1998)
Κ	Antagonistic	Barley	phytotoxicity	Alam et al. (2003)
S	Synergistic Antagonistic	Broccoli	increased shoot fresh yield	Akay and Uzun (2017)
Ca	Antagonistic	<i>Epibolium hirsutum L.,</i> Bean, Tomato, Soybean, Wheat	small seedlings with small pale green leaves, crinkle leaf in the shoot apices and reduction in transpiration rate	Islam (1986), Horst and Marschner (1978), Gunes et al. (1998), Shuman and Anderson (1976)
Mg	Synergistic	Soybean	increased shoot dry weight and seed yield	Kuwano <i>et al.</i> (2016), Moreira <i>et al.</i> (2003)
Cu	Antagonistic	Barley	limited plant growth	Lombnaes and Singh (2003)
Fe	Antagonistic	Tomato, Potato, Soybean,	roots, stems and individual leaves affected	Tanaka and Navasero (1966), Lee (1972), Kovacevic <i>et al.</i> (2004). Heenan and Campbell (1983),
Zn	Antagonistic	Maize, Annual Medics	decreased dry matter, decresed plant growth	Adiloglu (2006), De Varennes <i>et al.</i> (2001)
	Synergistic	Sweet corn, Soybean, Bean, Rice	enhanced roots and shoots, enhanced shoot dry weight, increased kernel weight, shilling% and harvest index	Soltangheisi <i>et al.</i> (2014), Kobraee and Shamsi (2015), Mahbobeh et al. (2011). Ishizuka and Ando (1968).
Mo	Synergistic	Rice	enhanced Mn uptake of shoot	Zakikhani et al. (2014)
Si	Synergistic	Maize, Lettuce, Pea, Carrot, Wheat	promoted Mn translocation to the shoot	Greger <i>et al.</i> (2018)

Table 2. Interaction effects of Mn with other nutrient elements in various crop species

### Manganese recommendation for crops

Balanced and timely nutrient management practices applied for crop plants contribute to sustainable growth, yield and quality of crops, affect plant health, minimize environmental risks, assists in integrated pest management and support higher income for the farmers (Hellal and Abdelhamid, 2013). The recommendation of Mn fertilizer depends on Mn deficiency. Before applying a Mn fertilizer, it is important to determine whether sample soils or plants need this element. As suggested by Lacerda et al. (2017), the most important aspect when applying micronutrients in the soil, topdressing or seed furrow, foliar or seed treatment, is the application time and dosage of micronutrients to provide the nutrients in adequate amounts the plant requires. In many areas of the world Mn as foliar

application is recommended in calcareous soils. Research is needed to elucidate the consequences after Mn fertilizer application in soil (comperatively low Mn status). Table 3 shows some recommended doses of Mn for different crops as suggested by some researchers.

 Table 3. Mn recommendation in various crops for yield maximization

Crop	Recommended	References
	dose with method	
Soybean	14.57 kg ha <sup>-1</sup>	Vahid Ghasemian et al.
	(broadcasting)	(2010)
Wheat	16 kg ha <sup>-1</sup> ,	Abbas et al. (2011),
	(broadcasting),	Pahlavan-Rad et al.
	0.5% (foliar)	(2009)
Corn	1.5 mg kg <sup>-1</sup> (foliar)	Nozulaidi et al. (2016)
Potato	4 ppt (foliar)	Mousavi et al. (2007)
Bean	6-12 mg kg <sup>-1</sup>	Ozbahce and Zengin
	(foliar)	(2014)
Sesame	3 kg ha <sup>-1</sup>	Habimana et al. (2016)
	(broadcasting)	

# Conclusions

Manganese increases the photosynthetic efficiency and development of dry matter in plants as an important micronutrient for plant metabolic processes. By increasing plant tolerance to diverse diseases, it offers resistance to biotic stress. Both toxicity and Mn deficiency change cell-level physiological, biochemical and molecular processes. For the purpose of soil and plant interaction management, it is crucial to know the limitations of the soils, especially in relation to the deficiency and toxicity of Mn. Initial indication of potential Mn deficiency and toxicity will be provided by the soil test level and pH. In order to determine the optimum Mn fertilization for a crop, the identification of the critical limit of Mn in different soils is important. A crop's growing conditions, including soil type, organic matter, and past history, can help provide a more comprehensive image of Mn status of a cropping system. Thus, to improve crop production in our country, the knowledge on Mn requirement, uptake, dynamics, accumulation, and application is of paramount importance for efficient fertilizer management.

#### References

- Abbas, G., M. Q. Khan, M. J. Khan, M. Tahir, M. Ishaque and F. Hussain. 2011. Nutrient uptake, growth and yield of wheat (*Triticum aestivum* L.) as affected by manganese application. *Pakistan Journal of Botany*, 43(1):607-616.
- Adiloglu, S. 2006. The effect of increasing nitrogen and zinc doses on the iron, copper and the manganesecontents of maize plant in calcareous and zinc deficient soils. *Asian*

Journal of Plant Sciences, 5(3):504-507. doi: 10.3923/ajps.2006.504.507

- Agrawal, H. P. 1992. Assessing the micronutrient requirement of winter wheat. Communication in Soil Science and Plant Analysis, 23(17-20):2255-2568. doi: 10.1080/00103629209368756
- Akay, A. and F. Uzun. 2017. Influence of manganese and sulphur fertilization on the mineral composition of Broccoli (*Brassica oleracea* L. var italica). *Tarım Bilimleri Dergisi*, 27(4): 481-487. doi:10.29133/yyutbd.327996
- Alam, S. F., Akiha, S. Kamei and S. Kawai. 2003. Mechanism of potassium alleviation of manganese phytotoxicity in barley evaluated by short-term absorption of manganese-54 and iron-59. *Soil Science and Plant Nutrition*, 49(4): 485-492. doi: 10.1080/00380768.2003.10410037
- Alam, S. M. 1985. Effects of iron and manganese on the growth of rice and on the contents of theses elements in rice. *Agronmie*, 5(6): 487-490.
- Alejandro, S., S. Holler, B. Meier and E. Peiter. 2020. Manganese in plants: from acquisition to subcellular allocation. *Frontiers in Plant Science*, 11:300. doi: 10.3389/fpls.2020.00300
- Alloway, B. J. 2008. Zinc in soils and crop nutrition. Second edition published by IZA and IFA, Brussels, Belgium and Paris, France, p. 113.
- Amao, Y. and A. Ohashi. 2008. Effect of Mn ion on the visible light induced water oxidation activity of photosynthetic organ grana from spinach. *Catalysis Communication*, 10(2): 217-220. doi: 10.1016/j.catcom.2008.08.022
- Arya, S. K. and B. K. Roy. 2011. Manganese induced changes in growth, chlorophyll content and antioxidants activity in seedlings of broad bean (*Vicia faba* L.). Journal of Environmental Biology, 32:707-711.
- Asadi, K. H. A., A. Charati and M. J. Malakouti. 2004. Determination of manganese critical level and its effects on yield of soybean in greenhouse. *Iranian Journal of Soil and Water Sciences*, 18 (2):1.
- Bairwa, M. K. 2015. Evaluation of critical limit for manganese under Typic Ustochrepts soil. M.Sc. Dissertation, AAU, Anand, Gujrat, India.

- Balali, M. R., M. J. Malakouti, H. Mashayekhi and Z. Khademi. 2000. Micronutrients effects on yield increasing and their critical level determination in irrigated wheat soils. In: Balance nutrition of wheat (A complication of Papers), Malakouti, M. J. (Editors). Agricultural Education Publication, Washington, pp. 121-134.
- Bansal, R. I. and M.P. S. Khurana. 2007. Effectiveness of manganese carriers for the correction of its deficiency in wheat (*Triticum aestivum*). *Indian Journal Ecology*, 34: 58-59.
- Bansal, R. L. and V. K. Nayyar. 1994. Differential tolerance of soybean (Glycin max) to manganese in Mn deficient soil. Indian Journal of Agriculture Science, 64(9): 604-607.
- Bansal, R. L. and V. K. Nayyar. 1989. Critical level of Mn in Ustochrepts for predicting response of green gram (*Phaseolus aureus* L.) to manganese application. *Nutrient Cycling in* Agroecosystems, 211:7-11. doi: 10.1007/BF01054729
- Bansal, R. L. and V. K. Nayyar. 1990. Critical manganese deficiency level for soybean grown in Ustochrepts. *Fertilizer Research*, 25: 153-157. doi: 10.1007/BF01161394
- Barber, S. A. 1995. Soil nutrient bioavailability. A mechanistic approach, Second edition, John Wiley & Sons, New York, USA, pp. 47-61.
- Batey, T. 1971. Manganese and boron deficiency in trace elements in soil and crops. Technical Bulletin, 21, Her Majestys Stationary Office, London, pp. 137-148.
- Behera, S. K. and A. K. Shukla. 2014. Total and extractable manganese and iron in some cultivated acid soils of India: Status, distribution and relationship with some soil properties. *Pedosphere*, 24(2):196-208. doi: 10.1016/51002-0160 (14)60006-0
- Bhanavase, D. B., B. K. Jadhar, C. R. Kshirasager and P. L. Patil. 1994. Studies on chlorophyll, nodulation, nitrogen fixation, soybean yield and their correlation as influenced by micronutrient. *Madras Agricultural Journal*, 81: 325-328.
- Blamey, F. P. C., M. Hernandez-Soriano, M. Cheng, C. Tang, D. Paterson and E. Lombi, *et al.* 2015. Synchrotron-based techniques shed light on mechanisms of plant sensitivity and tolerance to high manganese in the root environment.

*Plant Physiology*, 169:2006–2020. doi: 10.1104/pp.1500726

- Brady, N. C. and R. R. Weil. 2012. The Nature and Properties of Soil. Prentice Hall, Inc. United State of America, pp. 465-470.
- Brennan, R. F. and M. D. A. Bolland. 2011. Application of fertilizer manganese doubled yields of lentil grown on alkaline soils. *Journal of Plant Nutrition*, 26(6): 1263-1276.
- Broadley, M., P. Brown, I. Cakmak, Z. Rengel and F. Zhao. 2012. "Function of nutrients: micronutrients,"in Marschner's Mineral Nutrition of Higher Plants, 3rd Edn, Marschner P. (Oxford: Elsevier), 191–249.
- Brouder, S. M., A. S. Bongen, K. J. Eck and S. E. Hawkins. 2003. Purdue University Cooperative Extension Service. Agronomy guide, AY-276-W.
- Burnell, J. N. 1988. The biochemistry of manganese in plants. *Developments in Plant and Soil Sciences*, 33: 125-137. doi: 10.1007/978-94-009-2817-6\_10
- Chaudari, P. R., D. V. Ahire and D. A.Vidya. 2012. Correlation between physicochemical properties and available nutrients in sandy loams soils of Haridwar. *Indian Journal of Chemical Biological Physical Sciences*, 2(2):1493-1500.
- Clark, R. B. and V. C. Baligar. 2000. Acidic and alkaline soil constraints on plant mineral nutrition. In: Wilkinson RE (Ed.) Plant-Environment Interactions. Marcel Dekker Inc. New York, pp: 133-177.
- Clarkson, D. T. 1988. The uptake and translocation of manganese by plant roots. In: R.D. Graham RD, Hannam RJ, Uren NJ. (eds). Manganese in Soil and Plants. Kluwer Academic Publishers, Dordrecht, The Netherlands, pp. 101-111.
- De Varennes, A., J. P. Carneiro and M. J. Goss. 2001. Characterization of manganese toxicity in two species of annual medics. *Journal of Plant Nutrition*, 24(12): 1947-1955. doi: 10.1081/PLN-100107606
- Dhaliwal, S. S. and J. S. Manchanda. 2008. Effect of green manure, submergence and Soil applied manganese on Yield and uptake of manganese under rice-wheat system. *An Asian Journal of Soil Science*, 3(1): 166-172.

- Diedrick, K. 2010. Manganese fertility in soybean production. *Pioneer HiBred agronomy sciences*, 20(14): 1-4.
- Dimkpa, C. O., U. Singh, I. O. Adisa, P. S. Bindraban, W. H. Elmer, J. L. Gardea-Torresdey and J. C. White. 2018. Effects of manganese nanoparticle exposure on nutrient acquisition in wheat (*Triticum aestivum* L.). Agronomy, 8: 158. doi: 10.3390/agronomy8090158
- Dou, C. M., X. P. Fu, X. C. Chen, J. Y. Shi and Y. X. Chen. 2009. Accumulation and detoxification of manganese in hyperaccumulator *Phytolacca americana*. *Plant Biology*, 11(5):664–670. doi: 10.1111/j.1438-8677.2008.00163.x
- Elgala, A. M., A. S. Ismail and M.A. Ossman. 2008. Critical levels of iron, manganese and zinc in Egyptian soils. *Journal of Plant Nutrition*, 9(3-7): 267-280. doi:10.1080/01904168609363443
- El-Jaoual, T. and D. A. Cox. 1998. Manganese toxicity in plants. Journal of Plant Nutrition 21(2): 353-386. doi: 10.1080/01904169809365409
- Emsley, J. 2003. Nature's Building Blocks: An A-Z Guide to the Elements. Oxford: Oxford University Press.
- Farooq, M., A. Wahid and K. Siddique. 2012. Micronutrient application through seed treatments. *Journal of Soil Science and Plant Nutrition*, 12(1): 125-142. doi:10.4067/S0718-95162012000100011
- Fageria, N. K. and V. C. Baligar. 1997. Response of common bean, upland rice, corn, wheat and soybean to soil fertility of an Oxisol. *Journal* of *Plant Nutrition*, 20:1279-1289. doi: 10.1080/01904169709365335
- Fageria, N. K., V. C. Baligar and R. B. Clark. 2002. Micronutrients in crop production. Advances in Agronomy, 77: 89-272 doi: 10.1016/50065-2113(02)77015-6
- Fageria, N. K., V. C. Baligar and R. J. Wright. 1990. Iron Nutrition of Plants: An overview on the chemistry and physiology of its deficiency and toxicity. *Pesquisa Agropecuaria Brasileira*, 25: 553-570.
- Fageria, V. D. 2001. Nutrient interactions in crop plants. Journal of plant nutrition, 24(8): 1269-1290. doi: 10.1081/PLN-100106981
- Farooq, M., A. Wahid and K. Siddique. 2012. Micronutrient application through seed

treatments. *Journal of Soil Science and Plant Nutrition*, 12(1): 125-142. doi:10.4067/S0718-95162012000100011

- Feiziasl, V., J. Jafarzadeh, M. Pala and S. B. Mosavi. 2009. Determination of critical levels of micronutrients by plant response column order procedure for dryland wheat (*T. aestivum* L.) in Northwest of Iran. *International Journal of Soil Science*, 4:14-26. doi: 10.3932/ijss.2009.14.26
- Fernando, D. R., E. J. Bakkaus, N. Perrier, A. J. Baker, I. E. Woodrow and R. N. Batianoff Collins. 2006. Manganese accumulation in the leaf mesophyll of four tree species: a PIixe/Edax localization study. *New Phytology*, 171:751– 758. doi: 10.1111/j.1469-8137.2006.01783.x
- Fernando, D. R. and J. P. Lynch. 2015. Manganese phytotoxicity: new light on an old problem. *Annals Botany*, 116:313–319. doi: 10.1093/aob/mcv111
- Fertilizer Recommendation Guide (FRG). 2018. Bangladesh Agriculture Research Council (BARC), Farmgate, Dhaka, 1215.
- Fuhrs, H. C. Behrens, Gallien S, D. Heintz, A. VanDorsselaer, H. P. Braun and W. J. Horst. 2010. Physiological and proteomic characterization of manganese sensitivity and tolerance in rice (*Oryza sativa*) in comparison with barley (*Hordeum vulgare*). Annual Botany, 105:1129–1140. doi: 10.1093/aob/mcq014
- Graham, R. D. and M. J. Webb. 1991. Micronutrients and plant disease resistance and tolerance in plants. In: Micronutrients in agriculture, Mortvedt JJ, Cox FR, Shuman LM, Welch RM (Eds). Madison, Wisconsin, USA, pp. 329-370.
- Graves, C. R., J. Jared, W. A. Warren and G. M. Lessrnan. 1981. Soybean varieties respond to zinc at soil pH values above 7. *Farm and Home Science*, 118: 22-25.
- Greger, M., T. Landberg and M. Vaculik. 2018. Silicon influences soil availability and accumulation of mineral nutrients in various plant species. *Plants* (*Basel*), 7(2):41. doi:10.3390/plants7020041
- Gunes, A., M. Alpaslan and A. Inal. 1998. Critical nutrient concentrations and antagonistic and synergistic relationships among the nutrients of NFT-grown young tomato plants. *Journal of*

*Plant Nutrition*, 21:2035–2047. doi: 10.1080/01904169809365542

- Habimana, F., P. Stalin and D. Muthumanickam. 2016. Effect of manganese nutrition on growth, yield, manganese uptake and quality of Sesame. Advances in Applied Research, 8(1):14-18. doi : 10.5958/2349-2104.2016.00003.6
- Hajiboland, R. 2012. Effect of micronutrient deficiencies on plants stress responses. In: Abiotic stress responses in plants, (Eds) Ahmad P and Prasad M (NewYork, NY: Springer), pp. 283–329.
- Hebbern, C. A., K. H. Laursen, A. H. Ladegaars, S. B. Schmidt, P. Pedas, D. Bruhn, J. K. Schjoerring, D. Wulfsohn and S. Husted. 2009. Latent manganese deficiency increases transpiration in barley (*Hordeum vulgare*). *Physiological Plant*, 135(3):307-316. doi: 10.1111/j.1399-3054.2008.01188.x
- Heenan, D. P. and L. C. Campbell. 1981. Influence of potassium and manganese on growth and uptake of magnesium by soybeans (*Glycine* max L. Merr. cv. Bragg). *Plant and Soil*, 61: 447-456. doi: 10.1007/BF02182025
- Heenan, D. P. and L. C. Campbell. 1983. Manganese and iron interactions on their uptake and distribution in soybean (*Glycine max L. Merr.*). *Plant and Soil*, 70(3): 317-326. doi: 10.1007/BF02374888
- Heine, G., J. F. J. Max, H. Fuhrs, D. W.Moran-Puente, D. Heintz and W. J. Horst. 2011. Effect of manganese on the resistance of tomato to *Pseudocercospora fuligena. Journal of Plant Nutrition and Soil Science*, 174(5):827-836. doi: 10.1002/jpln.201000440
- Hellal, F. A. and M. T. Abdelhamid. 2013. Nutrient management practices for enhancing soybean (*Glycine max* L.) production. *Acta Biologica Colombiana*, 18(2): 239-250.
- Horst, W. J. and H. Marschnar. 1978. Effect of excessive manganese supply on uptake and translocation of calcium in bean plants (*Phaseolus vulgaris* L.) *Elsevier*, 87(2):137-148. doi: 10.1016/S0044-328X(78)80104-4
- Husted, S., M. U. Thomsen, M. Mattsson and J. K. Schjoerring. 2005. Influence of nitrogen and sulphur form on manganese acquisition by barley (*Hordeum vulgare*). *Plant and Soil*, 268: 309-317. doi:10.1007/s11104-004-0317-1

- Ishizuka, Y. and T. Ando. 1968. Interaction between manganese and zinc in growth of rice plants. *Soil Science and Plant Nutrition*, 14(5): 201-206. doi: 10.1080/00380768.1968.10432766
- Islam, A. K. M. N. 1986. Effects of interaction of calcium and manganese on the growth and nutrition of *Epilobium hirsutum* L. *Soil Science* and Plant Nutrition, 32(2): 161-168. doi: 10.1080/00380768.1986.10557493
- Keisling, T. C. and B. Mullinix. 1979. Statistical consideration for evaluating micronutrient test. *Soil Science Society of America Journal*, 43(6):1181-1184. doi: 10.2136/sssaj1979.03615995004300060025x
- Kering, M. K., Lukaszewska and D. Blevins. 2009. Manganese requirement for optimum photosynthesis andgrowth in NAD-malic enzyme C-4 species. *Plant and Soil*, 316:217-226. doi: 10.1007/s1104-008-9772-4
- Khabaz-Saberi, T. Hossein, Setter and I. Waters. 2006. Waterlogging Induces High to Toxic Concentrations of Iron, Aluminum, and Manganese in Wheat Varieties on Acidic Soil. *Journal of Plant Nutrition*, 29(5):899-911. doi: 10.1080/01904160600649161
- Khageshwar, S. P. S., S. Chikhiekar, B. L. Ramteke, N. S. Sahu, R. Dahariya and Sharma. 2015. Micronutrient status in soil of central India. *American Journal of Plant Sciences*, 6(19):3025-3037. 10.4236/ajps.2015.619297
- Khan, M. A., M. P. Fuller and F. S. Baloch. 2008. Effect of soil applied manganese sulphate on wheat (*Triticum aestivum* L.) grown on a calcareous soil in Pakistan. *Cereal Research Communications*, 36 (4):571–582. doi: 10.1556/CRC.36.2008.4.6
- Kobraee, S. and K.Shamsi. 2015. Investigation on zinc, iron and manganese interactions by Zn/Fe, Zn/Mn and Fe/Mn ratios in soybean roots and shoots. *Research Journal of Soil Biology*, 7(1):13-20. doi: 10.3923/rjsb.2015.13.20
- Kovacevic, V., I. Brkic, D. Simic, G. Bukvic and M. Rastija. 2004. The role of genotypes on phosphorus, zinc, manganese and iron status and their relations in leaves of maize on hydromorphic soil. *Plant Soil Environment*, 50: 535-539.
- Kuwano, B., A. Moreira, M. Cardoso and M. Nogueira. 2016. Magnesium-Manganese Interaction in Soybean Cultivars with Different Nutritional

 Requirements.
 Journal of Plant Nutrition,

 40(3):
 00-00.
 doi:

 10.1080/01904167.2016.1240198
 doi:
 10.1080/01904167.2016.1240198

- Lacerda, J. J. J., L. O. Lopes, T. P. Rambo, G. Marafon, A. O. Silva, D. N. S. Lira, C. Hickmann, K. G. L. Dias and A. J. Bottan. 2017. Soybean Yield Responses to Micronutrient Fertilizers, Soybean - The Basis of Yield, Biomass and Productivity, Minobu Kasai, Intech Open. doi:10.5772/67157
- Land and Soil Resource Utilization Guide (LSRUG). 1997. Ramgoti upazila, District Laxmipur, Ministry of Agriculture, Soil Resource Development Institute, Fram gate, Dhaka-1215.
- Land and Soil Resource Utilization Guide (LSRUG). 2013. Ramgoti upazila, District Laxmipur, Ministry of Agriculture, Soil Resource Development Institute, Fram gate, Dhaka-1215.
- Lee, C. R. 1972. Interrelationships of aluminum and manganese on the potato plant. *Agronomy Journal*, 64:546-549. doi: 10.2134/ agronj1972.00021962006400040040x
- Leskova, A., R. F. H. Giehl, A. Hartmann, A. Fargasova and N. Von Wirén. 2017. Heavy metals induce iron deficiency responses at different hierarchic and regulatory levels. *Plant Physiology*, 174:1648–1668. doi: 10.1104/pp.16.01916
- Lewis, D. C.and J. D. Mcflarne. 1986. Effect of foliar applied manganese on the growth of safflower and diagnosis of manganese deficiency by plant tissue and seed analysis. *Australian Journal of Agriculture Research*, 37:562-572.
- Li, C., P. Wang, N. W. Menzies, E. Lombi and P. M. Kopittke. 2017. Effects of changes in leaf properties mediated by methyl jasmonate on foliar absorption of Zn, Mn and Fe. *Annual Botany*, 120:405–415. doi: 10.1093/aob/mcx063
- Li, L. and X. Yang. 2018. The essential element manganese, oxidative stress, and metabolic diseases: links and interactions. Oxidative Medicine and Cellular Longevity, 2018:11. doi: 10.1155/2018/7580707
- Lindsay, W. L. and W. A. Norvell. 1978. Development of a DTPA soil test for zinc, iron, manganese and copper. Soil Science Society of America Journal, 42 (3):421-428. doi: 10.2136/sssaj1978.03615995004200030009x

- Lombnaes, P. and B. R. Singh. 2003. Effect of free manganese activity on yield and uptake of micronutrient cations by barley and oat grown in chelator-buffered nutrient solution. *Soil and Plant Science*, 53(4):161-167. doi: 10.1080/09064710310018109
- Longnecker, N. E., R. D. Graham and G. Gard. 1991. Effects of manganese deficiency on the Pattern of tillering and development of barley (*Hordeum vulgare* cv. Galleon). *Field Crops Research*, 28(1&2): 85-102. doi: 10.1016/0378-4290(91)90076-8
- Lu, S., X. Liu, L. Li, F. Zhang, X. Zeng and C. Tang. 2004. Effect of manganese spatial distribution in the soil profile on wheat growth in rice– wheat rotation. *Plant and Soil*, 261: 39-46.
- Mahashabde, J. P. and S. Patel. 2012. *International* DTPA- extractable micronutrient and fertility status of soil in Shirpur Tahsil region. *Journal* of chemTech research, 4:1681-1685.
- Mahbobeh, S. N., Y. Mehrdad and R. K. Farrokh. 2011. Effect of zinc and manganese and their application method on yield and yield components of common bean (*Phaseolus* vulgaris L. CV.Khomein). Middle-East Journal of Scientific Research, 8(5): 859-865.
- Mahoney, G. P., H. R. Jones and J. M. Hunter. 1981. The effect of lime on lucerne in relation to soil acidity factors. Proceedings of the 14th International Grassland Congress, Kentucky p. 124.
- Malakouti, M. J. and M. H. Tehrani. 1999. Effect of micronutrients on the yield and quality of agricultural products (micro nutrients with macro effects). Tarbiat Modares University Publication, Iran.
- Marschner, H. 1995. Mineral nutrition of higher plants. Academic Press, Germany, pp. 330-355.
- Mehra, R. K. and B. L. Baser. 1991. Available copper, zinc, manganese and iron status of Rajosthan soils. *Annals of Arid Zone*, 30(1):17-21.
- Michael, W. S., Becky, S. C. and B. S. Landgraf. 2001. Manganese deficincy in pecan. *Hort Science*, 36(6): 1075-1076. doi: 10.21273/HORTSCI.36.6.1075

- Migocka, M. and G.Klobus. 2007. The properties of the Mn, Ni and Pb transport oprerating at plasma membranes of cucumber roots. *Physiologia Plantarum*, 129:578-587. doi: 10.1111/j.1399-3054.2006.00842.x
- Millaleo, R., D. M. Reyes, A. G. Ivanov, M. L. Mora and M. A. Iberdi. 2010. Manganese as essential and toxic element for plants transport, accumulation and resistance mechanisms. *Journal of Soil Science and Plant Nutrition*, 10(4): 470-480. doi: 10.4067/S0718-95162010000200008
- Moosavi, A. A. and A. Ronaghi. 2011. Influence of foliar and soil applications of iron and manga.nese on soybean dry matter yield and iron-manganese relationship in a calcareous soil. *Australian Journal of Crop Science*, 5(12):1550-1556.
- Moreira, A., E. Malavolta, R. Heinrichs and R. T. Tanaka. 2003. Magnesium influence on manganese and zinc uptake by excised roots of soybean. *Pesquisa Agropecuaria Brasileira*, 38(1):95–101. doi:10.1590/S0100-204X2003000100013
- Mousavi, S. R., M. Galavi and G. Ahmadvand. 2007. Effect of zinc and manganese foliar application on yield, quality and enrichment on potato (Solanum tuberosum L.). Asian Journal of Plant Sciences, 6(8):1256-1260. doi: 10.3923/ajps.2007.1256.1260
- Mousavi, S. R., M. Shahsavari and M. Rezaei. 2011. A general overview on manganese (Mn) importance for crops production. *Australian Journal of Basic and Applied Sciences*, 5(9):1799-1803.
- Mukhopadhyay, M. and A. Sharma. 1991. Manganese in cell metabolism of higher plants. *Botanical Review*, 57(2): 117-149.
- Mulder, E. G. and F. C. Gerretsen. 1952. Soil manganese in relation to plant growth. *Advances in Agronomy*, 4: 221-277. doi: 10.1016/S0065-2113(08)60310-7
- Murdock, L., H. Miller, D. Peaslee and W. Frye. 1977. Manganese Fertilization of Soybeans. Agronomy Notes. 111. https://uknowledge.uky.edu/pss notes/111
- Narender, R. S. Malik, Y. Krishan and H. K. Yadav. 2016. Fractionation and distribution of manganese in different cropping system and their relationship with soil properties in Haryana. *Environment and Ecology*, 34(4): 2533-40.

- Narender, R. S. Malik and L. Shiva Kumar. 2017. Releasing behavior of manganese in Haryana soils of different cropping system. *Indian Journal of Agricultural Sciences*, 87(5): 35-8.
- Ndakidemi, P. A., S. J. Bambara and H. J. R. Makoi. 2011. Micronutrient uptake in common bean (*Phaseolus vulgaris* L.) as affected by rhizobium inoculation, and the supply of molybdenum and lime. *Journal of Plant Biology & Omics*, 4(1): 40-52.
- Ness, P. J. and H. W. Woolhouse. 1980. RNA synthesis in phasseolus chloroplasts: II. Ribonucleic acid synthesis and senescing leaves. *Journal of Experimental Botany*, 31(1): 223-233. doi: 10.1093/jxb/31.1.235
- Nozulaidi, M., M. NurInani, M. Khairi and S. M. D. Jahan. 2016. Production of corn; effects of manganese application on plant parameters. *Journal of Agricultural Research*, 1(2): 000109.
- Norvell, W. A. 1988. Inorganic reactions of manganese in soils. In: Graham RD, Hannam RJ, Uren NC (Editors). Manganese in soils and plants. Kluwer Academic Publishers, Dordrecht, The Netherlands, pp. 37-58.
- Ozbahce, A. and M. Zengin. 2014. Effects of foliar and soil applications of different manganese fertilizers on yield and net return of bean. *Journal of Plant Nutrition*, 37(2):1. doi: 10.1080/01904167.2013.859701
- Pahlavan-Rad, R. Mohammad, M. Pessarakli and P. Mohammad. 2009. Response of wheat plants to zinc, iron and manganese applications and uptake and concentration of zinc, iron and manganese in wheat grains. *Communications in Soil Science and Plant Analysis*, 40(7-8): 1322-1332. doi: 10.1080/00103620902761262
- Pan, Y., G. F. Koopmans, L. T. C. Bonten, J. Song, Y. Luo, E. J. M. Temminghoff and R. N. J. Comans. 2014. Influence of pH on the redox chemistry of metal oxides and organic matter in paddy soils. *Journal of Soils Sediments*, 14:1713-1726.
- Parker, D. R., M. B. K. Ohki, L. M. Shuman and D. O. Wilson. 1981. Manganese effect on yield and nutrient concentration in leaves and seed of soybean cultivars. *Agronomy Journal*, 13: 643-646. doi: 10.2134/agronj1981.00021962007300040018 x

- Patiram, R., C. Upadhyaya, C. S. Singh, R. Munna and M. Ram. 2000. Micronutrient cation status of mandarin orchard of Sikkim. *Journal of the Indian Society of Soil Science*, 48(2): 246-249.
- Pedas, P., S. Husted, K. Skytte and J. K. Schjoerring. 2011. Elevated phosphorus impedes manganese acquisition by barley plants. *Frontiers in Plant Science*, 2: 37. doi: 10.3389/fpls.2011.00037
- Polle, A., K. Chakrabarti, F. Seifert, P. Schramel and H. Rennenberg. 1992. Antioxidants and manganese deficiency in needles of Norway spruce (*picea abies*) tress. *Plant Physiology*, 99: 1084-1089. doi: 10.1104/pp.99.3.1084
- Raliya, R., V. Saharan, C. Dimkpa and P. Biswas. 2018. Nanofertilizer for precision and sustainable agriculture: Current state and future perspectives. *Journal of Agricultural and Food Chemistry*, 66(26): 6487–6503. doi: 10.1021/acs.jafc.7b02178
- Ray, S. K., D. Chatterjee, S. Saha, K. H. Kamble, and B. C. Deka. 2015. A guide for soil nutrient management with special reference to Wokha. ICAR Research Complex for NEH Region, Nagaland Centre, Jharnapani, Medziphema, Nagaland.
- Rehman, A., M. Farooq, Z. A. Cheema and A. Wahid. 2014. Foliage applied boron improves the panicle fertility, yield and biofortification of fine grain aromatic rice. *Journal of Soil Science and Plant Nutrition*, 14(3): 723-733. doi: 10.4067/S0718-95162014005000058
- Reichman, S. M. 2002. The responses of plants to metal toxicity: A review focusing on copper, manganese and zinc. Australian minerals and energy environment foundation: Melbourne, pp.14-59.
- Renzel, Z., R. D. Graham and J. F. Pedler. 1993. Manganese nutrition and accumulation of phenolics and lignin as related to differential resistance of wheat genotypes to the take-al fungus. *Plant and Soil*, 151: 255-263. doi:10.1007/BF00016291
- Rengel, Z. 2015. Availability of Mn, Zn and Fe in the rhizosphere. Journal of Soil Science and *Plant Nutrition*, 15(2): 397-409.
- Sadana, U. S., K. Lata and N. Claassen. 2002. Manganese efficiency of wheat cultivars as related to root growth and internal manganese requirement. *Journal of plant Nutrition*,

25(12): 2677-2688. doi: 10.1081/PLN-120015531

- Samal, D., U. S. Sadana and A. S. Gill. 2003. Mechanistic approach to study manganese influx and its depletion in the rhizosphere of wheat and raya. *Communications in Soil Science and Plant Analysis*, 34(19-20):3033-3044. doi: 10.1081/CSS-120025223
- Santos, E. F., J. M. K. Santini, A. P. Paixao, E. F. Junior, J. Lavres, M. Campos and A. R. Reis. 2017. Physiological highlights of manganese toxicity symptoms in soybean plants: Mn toxicity responses. *Plant Physiological Biochemistry*, 113:6-19. doi: 10.1016/j.plaphy.2017.01.022
- Sarkar, D., S. K. Pandey, K. C. Sud and A. Chanemougasoundharam. 2004. In vitro characterization of manganese toxicity in relation to phosphorus nutrition in potato (*Solanum tuberosum* L.).*Plant Science*, 167(5): 977–986. doi: 10.1016/j.plantsci.2004.05.022
- Sarker, M. M. H., A. Z. M. Moslehuddin and M. R. Islam. 2020. Changing dynamics of micronutrients in piedmont soil of Bangladesh. *Eurasian Journal of Soil Science*, 9(1): 43-51. doi:10.18393/ejss.642221
- Sarker, M. M. H., A. Z. M. Moslehuddin, M. Jahiruddin and M. R. Islam. 2018. Available status and changing trend of micronutrients in floodplain soils of Bangladesh. SAARC Journal of Agriculture, 16(1): 35-48. doi: 16. 35. 10.3329/sja.v16i1.37421
- Schmidt, S. B., P. E. Jensen and S. Husted. 2016. Manganese deficiency in plants: The impact on photosystem II. *Trends Plant Science*, 21(7): 622–632. doi: 10.1016/j.tplants.2016.03.001
- Schulte, E. E. and K. A. Kelling. 1999. Soil and applied manganese.Understanding plant nutrients, A2526.
- Shahandeh, H., L .Hossner and F. Turner. 2003. Phosphorus relationships to manganese and iron in rice soils. *Soil Science*, 168(7): 489-500. doi: 10.1097/01.ss0000080334.10341.6a
- Sharma, B. D., O. P. Chodhary, J. K. Chanay and P. K. Singh. 2016. Forms and uptake of manganese in relation to soil taxonomic orders in alluvial soils of Punjab, India. *Communications in Soil Science and Plant Analysis*, 47(3):313-327. doi: 10.1080/00103624.2015.1123722

- Sharma, B. D., A. Seth, R. S. Saini and S. S. Dhaliwal. 2011. Distribution of different forms of Mn and their association with soil properties in arid zone soils of Punjab, India. *Archives of Agronomy and Soil Science*, 57(1):15-26. doi: 10.1080/03650340903222310
- Sharma, B. L. and P. N. Bapat. 2000. Levels of micronutrient cations in various plant parts of wheat as influenced by zinc and phosphorus application. *Journal of the Indian Society of Soil Science*, 48(1): 130-134.
- Shawquat, M. A. K., M. A. Karim, A. A. Mahmud, S. Parveen, M. B. Mahfuz and M. H. Altaf. 2015.
  Plant water relations and proline accumulations in soybean under salt and water stress environment. *Journal of Plant Sciences*, 3(5): 272-278. doi: 10.11648/j.jps.20150305.15
- Shuman, L. M. 1979. Zinc, manganese and copper in soil fractions. Soil Science, 27: 10-7.
- Shuman, L. M. and O. E. Anderson. 1976. Interactions of Mn with other ions in wheat and soybeans. *Communications in Soil Science and Plant Analysis*, 7(6): 547-557. doi: 10.1080/00103627609366665
- Shuman, L. M., F. C. Boswell, K. Ohki, M. B. Parker and D.O. Wilson. 1980. Critical soil manganese deficiency levels for four extractants for soybeans grown in sandy soil. *Soil Science Society of America Journal*, 44(5):1021-1025. doi: 10.2136/sssaj1980.03615995004400050030x
- Singh, M. V. 2009. Effect of trace element deficiencies in soil on human and animal health. *Bulletin of* the Indian Society of soil science, 27:75-101.
- Singh, V. K. and H. P. Agarawal. 2007. Development of Dris norms for evaluating, nitrogen, phosphorus potassium and sulphur requirements of rice crop. Journal of the Indian Society of Soil Science, 55(3): 294-303.
- Soltangheisi, A., Z. A. Rahman, C. F. Ishak, H. M. Musa and H. Zakikhani. 2014. Interaction effects of zinc and manganese on growth, uptake response and chlorophyll content of sweet corn (*Zea mays* var. saccharata). *Asian Journal of Plant Sciences*, 13(1): 26-33. doi: 10.3923/ajps.2014.26.33
- Stumm, W. and J. J. Morgan. 1996. Aquatic Chemistry: Chemical Equilibria and Rates in Natural Waters. New York, NY: Wiley.

- Sutradhar, A. K., D. E. Kaiser and L. M. Behnken. 2017. Soybean response to broadcast application of boron, chlorine, manganese, and zinc. *Agronomy Journal*, 109(3): 1048-1059.
- Tanaka, A. and S. A. Navasero. 1966. Interaction between iron and manganese in the rice plant. *Soil Science and Plant Nutrition*, 12(5): 29-33. doi: 10.1080/00380768.1966.10431958
- Terry, N., P. S. Evans and D. E. Thomas. 1975. Manganese toxicity effects on leaf cell multiplication and expansion on dry matter yield of sugar beets. *Crop Science*, 15: 205-208.
- Tessier, A., P. G. C. Campbell and M. Bisson. 1979. Sequential extraction procedure for the speciation of particulate traces matals. *Analytical Chemistry*, 51(1): 844-51. doi: 10.1021/ac50043a017
- Ullah, A., M. Farooq, A. Nadeem, A. Rehman, S. Asad and A. Nawaz. 2017. Manganese nutrition improves the productivity and grain biofortification of fine grain aromatic rice in conventional and conservation production systems. *Paddy and Water Environment*, 15(3):563-572. doi: 10.1007/s10333-016-0573-8
- Vahid Ghasemian, A., A. S. Ghalavand, A. Zadeh and Pirzad. 2010. The effect of iron, zinc and manganese on quality and quantity of soybean seed. *Journal of Phytology*, 2(11): 73-79.
- White, P. and P. Brown. 2010. Plant nutrition for sustainable development and global health. *Annals of Botany*, 105(7): 1073-1080. doi: 10.1093/aob/mcq085
- Wilkinson, S. R., D. I. Grunes and M. E. Summer. 2000. Nutrient interactions in soil and plant nutrition.In: Summer ME (Ed.), Handbook of soil science, Boca Raton, Crc Press, pp. 89-112.
- Winkler, R. G., J. C. Polacco, D. B. Blevins and D. D. Randall. 1985. Enzymatic egradation of allantoate indeveloping soybeans. *Plant Physiology*, 79(3):787-793. doi: 10.1104/pp.79.3.787
- Wissemeier, A. and H. W. J. Horst. 1992. Effect of light intensity on manganese toxicity symptoms and callous formation in cowpea (*Vigna unguivalatuc*). *Plant and soil*, 143(4): 299-309. doi: 10.1104/pp.103.029215
- Yadava, N. and R. Malik. 2018. Soil manganese dynamics and its uptake in wheat (*Triticum*

*aestivum*) influenced by chloride and manganese application. *Indian Journal of Agricultural Sciences*, 88(10): 1568-72.

- Yamaji, N., A. Sasaki, J. X. Xia, K. Yokosho and J. F. Ma. 2013. A node-based switch for preferential distribution of manganese in rice. *National Communication*, 4:2442.
- Yang, T. J. W., P. J. Perry, S. Ciani, S. Pandian and W. Schmidt. 2008. Manganese deficiency alters the patterning and development of root hairs in arabidopsis. *Journal of Experimental Botany*, 59:3453–3464. doi: 10.1093/jxb/ern195
- Zakikhani, H., M. K. Yusop, A. R. Anuar, O. Radziah and A. Soltangheisi. 2014. Effects of different levels of molybdenum on uptake of nutrients in rice cultivars. Asian Journal of Crop Science, 6(3):236-244. doi: 10.3923/ajcs.2014.236.244
- Ziaeian, A. H. and M. J. Malakouti. 2001. Effects of Fe, Mn, Zn and Cu fertilization on the yield and grain quality of wheat in the calcareous soils of Iran. *Plant Nutrition*, 92: 840-841. doi: 10.1007/0-306-47624-X\_409